Autopilot towing truck 5.0 ton

















Towing truck

Truck specifications					TAE500
Identification	1.1	Manufacturer			Toyota
	1.2	Model			TAE500
	1.3	Drive			Electric
	1.4	Operator type			Stand on/Autom.
	1.5	Rated capacity /rated load	Q	kg	5000/5000
	1.7	Rated drawbar pull	F	N	1150
		Maximum drawbar pull	F	N	3500
	1.9	Wheelbase	у	mm	1319
Weight	2.1	Service weight without battery		kg	855
	2.3	Axle load with battery ¹⁾ , drive wheel/support arm wheels		kg	848/497
Wheels	3.1	Drive/support arm wheels			Vulkollan®
	3.2	Wheel size, front	Ø	mm	250x92
	3.3	Wheel size, rear	Ø	mm	140x70
Dimensions	4.2.1	Overall height without scanner	h ₁₅	mm	2257
		Total height with navigation scanner	h ₂₀	mm	2392/2969
		Height navigation scanner eye	h ₂₁	mm	2356/2933
	4.8	Stand height	h ₇	mm	130
	4.12	Coupling height	''7	111111	
	7.12	Towing pin Ø20, auto	h	mm	263
		Towing pin Ø20, manual	h ₁₀	mm	188/283/378/473
		Towing ball Ø50mm	h ₁₀		298/393/488/583
	4.19	Overall length	h ₁₀	mm	1757
	4.21	Overall width	b ₁ /b ₂		950/800
	4.26	Width between support arm wheels	b ₄	mm	613
	4.32	Ground clearance, centre of wheelbase	m ₁ /m ₂		62/71
	4.35	Turning radius	W _a	mm	1597
	4.44	Clear width driver compartment entrance	l ₂₄	mm	450
	5.1	Travel speed, drive wheel direction. with/without load	24		100
Performance data		Manual mode		km/h	6,0/11,0
		Auto mode Towing pin, auto			6,0/8,0
		Auto mode Towing pin, manual			6,0/6,0
	5.7	Gradeability, with/without load			3/13
	5.10	Service brake		,0	1 stage electromagnetic
Electric motor	6.1	Drive motor rating S2 60 min		kW	2,8
	6.4	Battery voltage, nominal capacity K _s Lead-acid		V/Ah	24/465,620
	0.4	Battery voltage, nominal capacity K_5 , Li-lon			24/300
	6.5	Battery weight, min./max.		kg	338/538
	8.1	Type of drive control		λy	Variable AC
Other	8.4				
) Includin		Sound level at the driver's ear according to EN 12 053			65,7

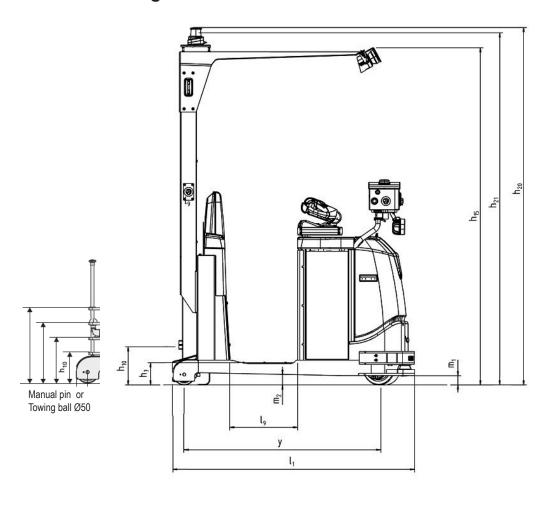
¹⁾ Including 490kg battery

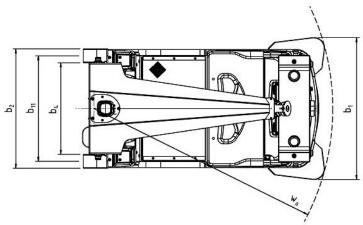
All data are based on table configuration. Other configurations may give other values.

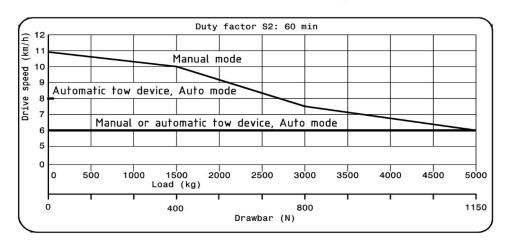
 $[\]label{thm:continuous} \mbox{Truck performance and dimensions are nominal and subject to tolerances.}$

Toyota Material Handling Manufacturing Sweden AB products and specifications are subject to change without notice.

Dimensional drawings







Truck features:

- High performance model
- · Manual handling
- Automatic handling
- · Laser precision navigation.
- Personal safety protection in drive direction.
- Personal safety protection along sides.
- Personal protection in reverse direction. (optional)
- Obstacle detection, front. (optional)
- Obstacle detection, top. (optional)
- Blue/red LED warning light in drive direction. (optional)
- Automatic tow coupling device. (optional)
- Manual tow coupling device. (optional)
- Power supply for host carrier. (optional)
- Automatic charging, Li-Ion battery. (optional)
- Information display

